

Plant Archives

Journal homepage: http://www.plantarchives.org DOI Url: https://doi.org/10.51470/PLANTARCHIVES.2022.v22.no2.012

CHARACTERIZATION OF RABBITS OF LOCAL ALGERIAN POPULATION: REPRODUCTIVE PERFORMANCES, GROWTH AND CARCASS TRAITS

Ezzeroug R.*, Feknous N., Laghouati A. and Berbar A.

University Blida1, Laboratory of Biotechnologies related to Animal Reproduction, Institute of Veterinary Sciences, B.P 270, road of Soumaa, Blida, 09000, Algeria *Corresponding author: EZZEROUG Rym. Email: arymvet@hotmail.com (Date of Receiving : 28-07-2022; Date of Acceptance : 30-09-2022)

ABSTRACT in this study for the reproductive performances and growth, respectively. The weight of females at mating was 2803g and was significantly affected by the parity and physiological status of the females. The nonlactating and multiparous females presented the higher weight at mating (P<0.05). The litter size at birth in this study was 6.1 kits. Multiparous females have shown a significantly higher litter size compared to nulliparous and primiparous females (7.5 *vs.* 5.8 kits and 7.5 *vs.* 6 kits, respectively; P<0.05). On other side, average daily gain was 27.21g. Also, the daily feed intake increased by age, from 54.12g/d in the first week post weaning to 139.62g/d at slaughter. The weight of rabbit at slaughter, the weight of hot carcass and the dressing out percentage were respectively 2138 g, 1463g and 69%. In conclusion, the performances obtained is this study allow to classify rabbit of local Algerian population as medium size rabbit with lower performances of litter size and growth which can be improved by genetic selection.

The aim of this experiment was to characterise the reproductive performances, growth and carcass trait of rabbits of local Algerian population keep under a controlled breeding. In total, 35 females and 35 kits aged of 30 days were used

Keywords : Algeria, growth, local population, reproduction, rabbits.

Introduction

Rabbit meat is considered as healthful food product. It has a higher protein level, low cholesterol and fat content (Dalle Zotee, 2000; Aboah and Lees, 2020). The rabbit can be an important source of meat at a lower cost because of its many advantages, such as effortless starting and management, flexible investment, producing high quality meat, and creating jobs for rural people, especially women, younger or aged people (Wu and Lukefahr, 2021).Indeed, the prolificacy of this specie is an asset (51.8 rabbits produced per female per year), so the annual meat production provided by a rabbit represents 25 to 35 times its weight, which corresponds to 130 kg of carcass per year, with a meat yield, largely superior to that of all other herbivorous animals (Lebas, 2007; Jentzer, 2008). In 2019, the total rabbit meat production reached 1.41 million tonnes with European countries participation for only 12.11%, but Asian countries dominating with a rate of 81.75% (Wu and Lukefahr, 2021). In Algeria the rabbit marketing is still modest, not organised or structured. It is practiced on a small scale (Sanah et al., 2022). The rabbit farming is essentially based on the breeding of rabbits from the local Algerian population in order to ensure a supply of proteins to urban markets at a lower cost. This population has always shown a good adaptation to local climatic changes, good meat quality but lower live weight (Gacem and Bolet, 2005; Zerrouki et al., 2014). In order to the develop rabbit meat production based

on the use of rabbit of local population, several studies were undertaken in Algeria for its characterization (Mefti *et al.*, 2010; Benali *et al.*, 2011; Moumen *et al.*, 2016; Belabbas *et al.*, 2021). The purpose of these studies was the characterization of the animal, its biological and zoo technical aptitudes. However, the majority of these studies were based on the use of rabbits obtained from different rural farms in which the animals are sometimes crossed whit other lines.

Thus, the objective of the present work is to characterize the reproductive performances, growth and carcass traits at slaughter age in rabbits of locale Algerian population keep under controlled breeding.

Materials and Methods

The present study was carried out at the Experimental Rabbity of the University Blida 1 (Algeria). All experimental procedures involving animals were approved by the Scientific Committee of the Institute of Veterinary Sciences, University Blida 1.

Animals

The females were obtained from the Livestock Technical Institute (ITELV Bab Ali, Algeria) (Figure 1). The Local Algerian population was generated from breeding stock received from different Algerian counties (Ain el Benian, Ain M'Lila, Sidi Belabes, Blida, Constantine, Djelfa, Ksar Chelala, Tiaret and Tizi Ouzou) in 1988. The animals were divided into groups according to their origins, kept in closed groups and mated following a rotary intersection plan among groups. The rotation began in 1988 and closed in 2005.



Fig. 1: Rabbits of local Algerian population.

Experiment 1

In total, 35 nulliparous females of local Algerian population were used in this experiment. Females were housed in individually in flatdeck cages. The criteria of selection were the age (4.5 months), the average live weight at mating (2683 \pm 225g) and a good sanitary condition. Seven males from the same population (3255 \pm 252g) were used to mate females three times a week and a one-day rest between two consecutive matings.

At the mating time, each female was transferred to the male's cage, and left with males about 5-10 minutes. After success of the first copulation, the female is returned to their cage. Pregnancytest was carried out by abdominal palpation on day 12 after mating. For the second and the third parity, the females were mated at 12 days after parturition. Litters were reared by their dams up to weaning (35 days of age). At weaning, rabbits were individually identified and placed in collective cages.

The females were kept under controlled photoperiod with 16 hours of light: 8 hours of dark. Temperature and humidity 25°C and 67%, respectively. During the whole experimental period, females were fed *ad libitum* whit commercial pelleted diet containing 15.89% of crude protein and 15% of crude fibers. Females had a free access to water.

Measured parameters were: litter size: measured as the total number of kits born; number born alive: measured as the number of kits born alive; mortality at birth: measured as the number of kits found dead the day of parturition.

Experiment 2

In total, 35 rabbits aged of 30 days and from the local Algerian population were used. They were housed in individual cages (46 cm×26 cm×33 cm). The rabbits were fed *ad libitum* with a commercial pelleted diet containing 15.90% of crude protein, 13% of crude cellulose and 3% of fat matter. Growth traits were recorded weekly from day 30 to slaughter (91 days): live body weight, mortality, food consumption, average daily gain and feed conversion ratio.

At 94 days, 30 rabbits were weighted and slaughtered without prior fasting. The slaughtering and carcass traits were recorded according to recommendations of the World Rabbit Science Association recommendations described by Blasco *et al.* (1993), except for sleeves were kept to conform to the commercial regulations in Algerian markets (Lounaouci, 2001).

The slaughtered rabbits were bled, skinned, and emptied of the digestive tract and urogenital organs before being weighted. The measures included weigh of hot carcasses, the liver weight and the weight of the full gastrointestinal tract which were took 30 minutes after slaughter. The weight of the chilled carcasses was determined after keeping the carcasses cool for 24 hours at 4°C which allows calculating the dressing out percentage (weight of chilled carcass on weight at slaughter), weight of perirenal fat and the weight of scapular fat. The degree of maturity was estimated by the ratio of the slaughter weight to the average live weight of the local population rabbit at adult age (2900 g).

Head was separated from the carcass. The carcass was the cut between the last thoracic and the first lumbar vertebrae and between the 6^{th} and 7^{th} lumbar vertebrae, resulting in three parts: fore, intermediate, and hind.

Statistical analyses

The results are described by the mean and standard error. The Mixed procedure of the statistical package SAS was used (SAS Institute, 2022). The following model was used to analyse the data in relation with the reproductive performances of the females:

$y_{ijklm} = \mu + P_i + L_j + S_k + p_{ijkl} + e_{ijklm}$

 μ was the mean; P_i was the parity effect with 3 levels (nulliparous, primiparous and multiparous), L_j was lactation effect with three levels (nulliparous, lactating and nonlactating females), S_k was the season effect with two levels (summer and autumn), p_{ijkl} was the environment permanent effect and e_{ijklm} was the error.

Results and Discussion

Reproductive performances of females

The reproductive performances of the females, recorded during the first three parities, are presented in table 1. The average female's weight at mating was 2803g, value in the same rage with those previously reported for this population by Zerrouki *et al.* (2005).

Table 1	l : Re	productive	performances	rabbit do	pes of loca	l Algerian	popu	lation	(mean±SE).	
---------	--------	------------	--------------	-----------	-------------	------------	------	--------	------------	--

	n=34	Parity	Lactation	Season
WFM, g	$2803,42 \pm 38,44$	<0.0001	0.01	NS
LSB	$6,61 \pm 0,29$	< 0.05	NS	NS
NBA	$6,48 \pm 0,26$	<0.001	NS	NS
Mortality	$0,16 \pm 0,19$	NS	NS	NS
Stillbirth, %	$0,57 \pm 1,99$	NS	NS	NS

WFM: weigh of the female at mating; LSB: litter size at birth; NBA: number of alive kits size at birth; NS: non significant.

Primiparous females had significantly lower weights at mating compared to nulliparous females (-5%; P<0.05) and to multiparous females (-10%; P<0.05) (figure 2). These results are in agreement with those reported by several authors, who point out that nulliparous rabbits are generally mated at the first time when they reach 2/3 of their adult weight (Perrier and Chevallier., 1984). The parity affects also he energy balance of females. Feed consumption is higher in multiparous females than in primiparous ones (+10-20%; Fortun- Lamothe and Gidenne., 2003; Fortun-Lamothe, 2006). Therefore, at the primiparous stage, the rabbit must cover her needs for unfinished growth, lactation and lactation and ensure a new gestation. In addition, after the first parturition, the feed consumption increases rapidly (60 to 70%), but remains insufficient to cover all the female's needs (Berchiche et al., 2000; Castellini et al., 2010). Unlike primiparous rabbits, multiparous females are usually considered capable of ingesting higher quantities of feed required to attain protein equilibrium and body energy (Xiccato et al., 2004).

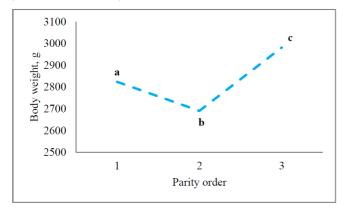


Fig. 2 : Effect of lactation on body weight of females. a, b, c: values follow with different letters are significantly different at P < 0.05.

Similarly, the effect of lactation was highly significant on the female's weight at mating. Indeed, lactating females had a significantly lower weight compared to non-lactating females (2772 vs. 2891 g, a significant difference of 4%; P<0.05) (Figure 3). Our results agree with those reported in literature explaining that during lactation, the female's feed intake increases but it is insufficient to cover the requirements due to the milk production (Fortun-Lamothe, 2006). Sokr et al. (2010) reported that nonlactating females had more body energy reserve than lactating. These authors showed that decreased of milk production for a week (preweaning) was enough to improve slightly their energy reserves. As a result, protein content and body lipids are higher in non-lactating females. Also, the energy deficit increases when females are concurrently pregnant and lactating (Parigi-Bini et al., 1992). These two physiological functions, especially lactation, are very costly in terms of energy (Fortun-Lamothe, 2006). That is why, the primiparous does cannot entirely meet the high nutritional demands of lactation and usually prove an energy deficit (Xiccato *et al.*, 2004) which reduces their body fat depots and is partially responsible for their low reproductive performance (Castellini *et al.*, 2006). For that reason, the energy balance of does is more negative during the first lactation than for following lactations (Bolet and Fortun-Lamothe, 2002). Finally, the weight of the females did not vary significantly between the two studied seasons.

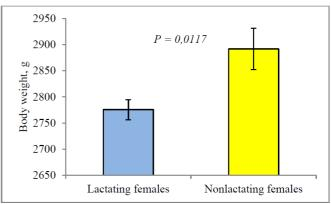


Fig. 3: Weight of lactating and nonlactating females.

In this experiment, the total and alive kits at birth were 6.6 and 6.48 kits respectively. These values were similar to that reported by literature (Gacem et al., 2009; Alliane and Mekked, 2003) but lower (-11%) than that noted recently by Belabbas et al. (2021). Other authors cited a difference of -7% for the number of total bornkits but similar results kits born alive (Zerrouki et al., 2005; Moulla and Yekhlef, 2007; Abdelli et al., 2014). In the white population of rabbits, 7.1 and 5.8 kits were found, respectively, for litter size at birth and number of born alive (Sid et al., 2018). The litter size of the local population is always lower than that of the synthetic strain ITELV2006 (Gacem et al., 2009; Sid et al., 2018; Ezzeroug et al., 2019; Boudour et al., 2020; Belabbas et al., 2021) and other strains (El-Raffa et al., 2005; Khalil and El-Saef, 2012). This improvement in litter size could be related to a modification in the litter size components traits (Argente, 2016; Belabbas et al., 2016; Belabbas et al., 2021). The French breed "fauve de Bourgogne" indicated a significantly lower litter size (4.3 kits) than the local population (Savietto et al., 2021). However, Hungarian Giant rabbit breed reported, respectively, 9.13 and 8.03 kits for total born and alive kits at birth (Eiben et al., 2021).

On other side, the parity of the female has a significant effect on the litter size at birth (Figure 4). Multiparous females have shown a significantly higher litter size compared to nulliparous and primiparous females (7.5 vs. 5.8 kits and 7.5 vs. 6 kits, respectively). Litter size was similar between nulliparous and primiparous groups. These results corroborate those of other authors showing that litter size in

rabbit increases progressively during the different parities, with a maximum value between the 3^{rd} and 5^{th} parity (Rafel *et al.*, 1990; Tuma *et al.*, 2010; Mazouzi *et al.*, 2012).

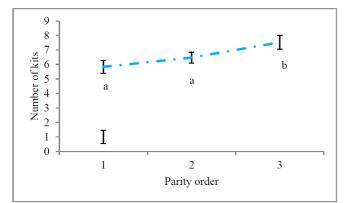


Fig. 4 : Evolution of litter size according to the parity of the female. a, b, c: values follow with different letters are significantly different at P<0.05.

Similarly, the number of kits born alive varied according to the parity of the females (Figure 5). It increased significantly between the nulliparous and primiparous stage (5.4 vs. 6.6 kits; P<0.05) and between the primiparous and multiparous stage (6.57 vs. 7.46 kits; P<0.05). This is probably related to the improvement of the body condition of the females and a favourable uterine environment for the development of gestation (Afifi *et al.*, 1993; Bolet *et al.*, 1999). Finally, the statistical analysis revealed no significant effect on the stillbirth.

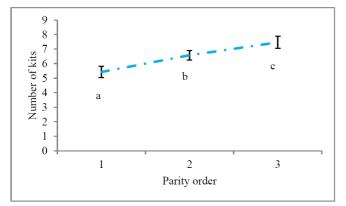


Fig. 5 : Number of kits born alive according to the parity of the female. a, b, c: values follow with different letters are significantly different at P<0.05.

Growth and carcass traits

The mortality rate was 14.2%, value corroborates with those of the literature (9 to 23%; Lakabi *et al.*, 2008; Benali *et al.*, 2011) and 10 to 14% (Lebas, 2005; Alabiso *et al.*, 2016; Assan, 2018). The mortality in our study was recorded mainly in the first week after weaning of kits. The dead animals presented only diarrhea, probably due to digestive disorders linked to the stress caused by the weaning process. Digestive disorders are the main source of rabbit mortality just after weaning and are responsible of high economic losses in a rabbit farms (Assan, 2018). El-Ashram *et al.* (2020) reported that 9.63% mortality is related to enteritis in post weaning period.

The evolution live body weight is presented in the figure 6. In this experiment, the evolution of the live body weight from weaning to slaughter was similar to that reported

by Benali et al. (2011) for two rabbit populations (local and white population). The live weight increases from 700g at 42 days of age to 1000g at the 56th day of age, then it records a weight around 1700g at 79 days to finally reach a weight of 1900g at slaughter (93d) (Belabbas et al., 2019). At weaning, authors cited similar weight several which was approximately 550g (Boudour et al., 2020; Belabbas et al., 2019). The synthetic strain also has shown the same result (Ezzeroug et al., 2019; Belabbas et al., 2019). However, at slaughter, the live body weight was higher than 1700g. According to the bibliography, the result was in the standards obtained in rabbit of local Algerian population. The weight at slaughter was 1.5 to 3 kg at 10 to 14 weeks of age (Sanah et al., 2022; Benabdelaziz et al., 2021).

According to the authors' findings, for the same age, rabbits of local population showed a variation in weights (Berchiche *et al.*, 2000; Berchicheet Kadi, 2002; Benali *et al.*, 2011).

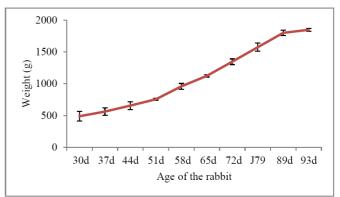


Fig. 6 : Evolution of the live body weight from weaning to slaughter in rabbit of local Algerian population. d = day.

In this experiment, the average daily gain was 27.21g. This value was close to those cited by several authors on different local populations and strains (Lakabi *et al.*, 2008; Benali *et al.*, 2011; Belabbas *et al.*, 2019); but it was significantly higher than those observed in the local Algerian population by Moulla (2006), Berchiche *et al.* (2000) and Mefti *et al.* (2010) with 20.44, 21.22 g/d and 25.86g/d, respectively. However, it remains low compared to the daily gain obtained by other authors (Capra *et al.*, 2013; Belabbas *et al.*, 2019). The daily gain increased as the age progressed, which explain the evolution of the weight previously presented.

The daily feed intake increased by age, from 54.12g/d in the first week post weaning to 139.62g/d at slaughter. This evolution corroborates to those noted in two local populations by Benali *et al.* (2011), but the average daily feed intake in the whole experiment period (99.34g/d) was lower than that cited by the same author. The New Zealand White rabbit showed slightly higher daily feed intake (111.5g/d) (Cardinali *et al.*, 2015).

The conversion ratio showed increasing values between weaning and slaughter. These results agree with those reported in literature confirming that the feed conversion ratio increases proportionally with the animal's age (Mefti *et al.*, 2010; Benali *et al.*, 2011). The average value was 3.70 in agreement with Lakabi *et al.* (2008).

	Daily gain		Daily feed intake		Conversion ratio	
	(g		(g)			•
Periods	n=30	SE	n=30	SE	n=30	SE
30-37d	21.45	0.45	54.12	2.52	1.89	0.01
37-44d	23.84	1.22	61.17	4.75	2.23	0.45
44-51d	25.78	1.32	78.45	6.52	3.09	0.85
51-58d	27.58	0.44	92.75	1.85	3.96	0.41
58-65d	28.16	0.19	102.52	9.74	4.15	0.75
65-72d	28.85	0.18	112.14	4.11	4.15	0.75
72-79d	29.25	0.45	120.56	12.26	4.55	0.42
72-89d	29.79	0.38	132.74	1.85	5.1	0.23
89-93d	30.22	1.36	139.62	10.41	4.2	0.23
30-93d	27.21	0.66	99.34	6.00	3.70	0.45

Table 2 : Evaluation of the daily gain, daily feed intake and feed conversion ratio according to rabbit's age.

d: day.

The weights, dressing out percentage and proportions of carcass components of slaughtered rabbits are shown in Table 3. In this experiment, the maturity rate (73.7%) was estimated considering the adult weight of 2900 g (Gacem *et al.*, 2009). The slaughter weight was 2138g, value similar to those recorded by several authors in the same population of rabbits (Benali *et al.*, 2011; Belabbas *et al.*, 2019). However, this result was higher than those reported by Lakabi *et al.* (2008) and Alagon *et al.* (2015), but lower than that reported in synthetic line ITELV2006 by Belabbas *et al.* (2019) (+ 300g).

The weight of hot carcass was 1475g, which is similar to that cited by Belabbas et al. (2019) but it is a heavier weight compared at those noted in others tests (Lakabi et al., 2008; Benali et al., 2011; Moumen et al., 2016). However, for the same rabbit's age, this value was higher than that reported in Chinchilla's carcass (+334 g) and Grey Giant's carcass weight (+418 g) (Ghosh and Mandal, 2008). Concerning, chilled carcass's weight, the result obtained was higher than those reported by other authors for different populations and breeds (Pla et al., 1998; Lakabi et al., 2008; Benali et al., 2011), but Benali et al. (2018) pointed out an elevated weight with a mean of 1760g. The difference in the weight of chilled carcasses depends on the weight of the hot carcass, which is linked to the live body weight, as well as the loss of weight during cooling after drying, which can vary from 2 to 4% (Benabdelaziz et al., 2021).

On other side, values obtained for the weights of liver and the full gastro-intestinal tract were higher those cited in bibliography (Ghoshet Mandal, 2008; Rotimi et al., 2021). Dressing out percentage of the hot carcass in this experiment was 69%. In north-east of Algeria, the survey conducted by Sanah et al. (2022) pointed out similar slaughter yield of 65%. However, Boudour et al. (2016) and Moumen et al. (2016) noted for the same local population a lower result with 51%. The difference in results for the same population may be related to feed quality, rearing conditions (Moumen et al., 2016). Also, the dressing out differs according to the age at slaughter (Ouhayoun, 1989; Benabdelaziz et al., 2021). Indeed, for a difference of 10 days, the yield's difference can be+7% (Ouhayoun, 1989). In the same context, a significantly higher rates were described by other authors (Ghosh and Mandal, 2008; Cardinali et al., 2015; Rotimi *et al.*, 2021). The variation in dressing out percentage among studies might be related to the use of different genotypes, age and live body weight at slaughter and the carcass definition from country to country. In Europe, the head and feet are part of the carcass, so the rabbit dressing percentage obtained (60-62%) is higher than that in the United States (50%) where head and feet are removed. According to Xiccato *et al.* (2013), stand density and group size affect slaughtering performance. Also, the carcass dressing out percentage obtained in this experiment are satisfactory and within the norms reported in rabbits of medium size (50 to 60%) (Ouhayoun, 1989).

The proportion of full gastro-intestinal tract in this study was 14.2%. This result agrees with the norm described by Ouhayoun (1989) which is 14%. The same author explained that the better performances are related to the lower percentage of the digestive tract. He suggests that the relatively reduced weight of the digestive tract could be a consequence of the extension of the fattening period beyond 77 days of age, knowing that the growth of the digestive tract becomes slower than that of the body growth from 650 g and skin growth from 850 g. Moreover, Benabdelaziz *et al.* (2021) confirmed this with a trial of 3 groups rabbits where the highest yield was attributed to the group with the lowest percentage of full gastro-intestinal tract. Also, Alagon *et al.* (2015) reported a higher percentage for full gastro-intestinal tract (20.2 %) with low dressing out percentage (55%).

The average adiposity of rabbit carcasses represented mainly by perirenal fat in relation to the weight of the cold carcass (Blasco *et al.*, 1993). In this experiment, it was obtained a percentage of 1.5% which is similar to that reported by Lakkabi *et al.* (2008) but lower (-2%) then that cited by others authors (Berchiche *et al.*, 2000; Alagon *et al.*, 2015; Moumen *et al.*, 2016). The literature is contradictory concerning the relationship between muscle and adiposity. Petracci *et al.* (1999) observed that the heaviest animals are the fattest. Conversely, Piles *et al.* (2000) noted a decrease in overall apparent fat deposition in rabbits selected on growth rate compared to control animals. According to the experiment conducted by Benabdelaziz *et al.* (2021), and under local Algerian production conditions, breeders produce carcasses with an average fatness.

Traits	Rabbits	SEM				
	(n=30)					
Maturity rate,%	73.72	4.68				
Weights (g)						
Slaughter weight (SW)	2138.3	135.69				
Skin (S)	203.34	38.08				
Full gastro-intestinal tract(FGIT)	305.55	72.44				
Hot carcass (HC)	1475.89	86.13				
Chilled carcass (CC)	1436.39	86.80				
Scapular fat (SF)	7.74	1.54				
Perirenal fat (PF)	21.51	3.69				
Liver (L)	69.52	7.41				
Dressing out (%)					
HC/SW	69.02	0.4				
CC/SW	67.29	3.8				
Proportions (%)						
S/SW	9.46	1.36				
FGIT/SW	14.2	2.90				
PF/CC	1.5	0.25				
SF/CC	0.54	0.10				
L/CC	4.84	0.49				

Table 3 : Slaughter yield components and carcasscharacteristics of the local population at 13 weeks of age

Conclusions

In summary, concerning the relationships between parity order and reproductive traits, our results agreed with existing literature showing a greater weight of the females and higher litter size in multiparous stage. The weight of females is affected by its physiological status and the lighter weight was recorded in the nonlactating females.

The study of the growth allowed us to confirm once again that the rabbit's live body weight of the local Algerian population is in the range of those belong to the small category of breeds. The evolution of the weight, between weaning and slaughter, corroborate to the literature with an increased progress of the feed conversion ratio. The carcass yield of this rabbit population was higher and can be an interesting criterion for genetic selection.

References

- Abdelli-Larbi, O.; Mazouzi-Hadid, F.; Berchiche, M.; Bolet, G.; Garreau, H. and Lebas, F. (2014). Pre-weaning growth performance of kits of a local Algerian rabbit population: influence of dam coat color, parity and kindling season. *World Rabbit Science*, 22: 231-240.
- Aboah, J. and Lees, N. (2020). Consumers use of quality cues for meat purchase: Research trends and future pathways. *Meat Science*, 166: 108-142. https://doi.org/10.1016/j. meatsci.2020.108142
- Afifi, E.A.; Khalil, M.H. and Emara, M.E. (1989). Effect on maternal performance and litter pre-weaning traits in doe rabbits. *Journal of Animal and. Breeding Genetics*, 106: 358-362.
- Alabiso, M.; Di Grigoli, A.; Mazza, F.; Maniaci, G.; Vitale, F. and Bonanno, A. (2016). A 3-week feed restriction after weaning as an alternative to a medicated diet: effects on growth, health, carcass and meat traits of rabbits of two genotypes. *Animal*, 11(9): 1608-1616.
- Alagón, G.; Arce, O.; Serrano, P.; Ródenas, L.; Martínez-Paredes, E.; Cervera, C.; Pascual, J.J. and Pascual, M.

(2015). Effect of feeding diets containing barley, wheat and corn distillers dried grains with solubles on carcass traits and meat quality in growing rabbits. *Meat Sci*ence, 101: 56-62. https://doi.org/10.1016/j.meat sci.2014.10.029.

- Alliane, L. and Mekked, H. (2003). Contribution à la caractérisation des performances de lapine de population locale. Mémoire d'ingénieur, Université de Tizi Ouzou, (2003), 63p.
- Argente, M.J. (2016). Major components in limiting litter size. *In*: Payan-Carreira R, editor. Insights from animal reproduction. *London, UK: InTech*, 87-114.
- Assan, N. (2018). Factors influencing post-weaning growth and mortality in rabbits. *Scientific Journal of Animal Science*, 7(3): 486-492
- Belabbas, R.; García, M.L.; Ainbaziz, H.; Berbar, A.; Zitouni, G.; Lafri, M.; Bouzouan, M.; Merrouche, R.; Ismail, D.; Boumahdi, Z.; Benali, N. and Argente, M.J. (2016). Ovulation rate and early embryonic survival rate in female rabbits of a synthetic line and a local Algerian population. *World Rabbit Science*, 24: 275-282.
- Belabbas, R.; García, M.L.; Ainbaziz, H.; Benali, N.; Berbar, A.; Boumahdi, Z. and Argente, M.J. (2019). Growth performances, carcass traits, meat quality, and blood metabolic parameters in rabbits of local Algerian population and synthetic line. Veterinary world, 12(1): 55-62.
- Belabbas, R.; García, M.L.; Ainbaziz, H.; Berbar, A. and Argente, M.J. (2021). Litter size component traits in two Algerian rabbit lines. *World Rabbit Science*, 29: 51-58.
- Benabdelaziz, T.; Harouz-Cherifi, Z. and Kadi, S.A. (2021). Qualité des carcasses de lapin produites dans les conditions locales de production en Algérie : Etat des lieux des caractères et des propriétés des carcasses de lapin produites dans les unités d'élevage locales en Algérie dans des conditions réelles. Viandes & Produits Carnés, 3731 :1-6.
- Benali, N.; Ain baziz, H.; Lounaouci, G.; Kaddour, R.; Belabas, R.; Djellout, B. and Temim, S. (2011). Caractérisation de deux populations de lapin local: performances de croissance, utilisation digestive, rendement à l'abattage et histométrie intestinale. *Livestock Research for Rural Development*, 23(12), *Article #252*. Retrieved September 25, 2022, from http://www.lrrd.org/lrrd23/12/bena23252.htm.
- Berchiche, M.; Zerrouki, N. and Lebas, F. (2000). Reproduction performances of local Algerian does raise in national condition. *7th World Rabbit Congress*, Valencia, 4-7 Juillet 2000, *Wrd. Rbt. Sci.*, 8: 43-49.
- Berchiche, M. and Kadi, S.A. (2002). The Kabyle Rabbits (Algeria). In: in Khalil M.H. (ed.), Baselga M. (ed.).
 Rabbit genetic resources in Mediterranean countries Zaragoza : CIHEAM Options Méditerranéennes : Série B. Etudes et Recherches, 38 :15-20.
- Blasco, A.; Ouhayoun, J. and Maseoro, G. (1993). Harmonization of criteria and terminology in rabbit meat research a review. *World Rabbit Science*, 1(1): 3-10.
- Bolet, G.; Brun, J.M.; Theau-Clément, M.; Esparbie, J. and Falieres, J. (1999). Constitution d'une souche synthétique de lapins à l'INRA : 3, Aptitude la combinaison avec la souche 1077 pour produire une

femelle parentale, Résultats préliminaires. In : 8èmes *Journées de la Recherche Cunicole*, France, Paris, 131-134.

- Bolet, G. and Fortun-Lamothe, L. (2002). Relationship between body condition and reproductive performances in rabbit does. In: Proceedings of 3rd Meeting of Workgroups 3 and 4. COST Action 848, Ispra, Italy, 24–25 October, Comm. no. 23.
- Boudour, K.; Lankri, E.H.; Zerrouki, N.D. and Aichouni, A. (2020). Performances de lapines de souche synthétique algérienne conduites en insémination artificielle : effet de la saison. *Revue d'élevage et de médecine vétérinaire des pays tropicaux*, 73(2) : 91-9.
- Capra, G.; Martínez, R.; Fradiletti, F.; Cozzano, S.; Repiso, L.; Márquez, R. and Ibáñez, F. (2013). Meat quality of rabbits reared with two different feeding strategies: with or without fresh alfalfa ad libitum. *World Rabbit Science*, 21: 23-32.
- Cardinali, R.; Cullere, M.; Dal Bosco, A.; Mugnai, C.; Ruggeri, S.; Mattioli, S.; Castellini, C.; Trabalza Marinucci, M. and Dalle Zotte, A. (2015). Oregano, rosemary and vitamin E dietary supplementation in growing rabbits: Effect on growth performance, carcass traits, bone development and meat chemical composition. *Livestock Science*, 175: 83-89.
- Castellini, C.; Dal Bosco, A.; Arias-Álvarez, M.; Lorenzo, P.L.; Cardinali, R. and Rebollar, P.G. (2010). The main factors affecting the reproductive performance of rabbit does: A review. *Animal Reproduction Science*, 122(3– 4): 174-182.
- Dalle Zotte, A. (2000). Main factors influencing the rabbit carcass and meat quality. *In*: Proceeding of the 7th World Rabbit Congress, Valencia, Spain. 1-32.
- Eiben Cs., M.; Mészáros, B.; Gulyás, B.; Végi, Á.; Drobnyák, J.; Barna, T.; Molnár, I.T. Szalay and Liptói, K. (2021). Conservation and performance of the native Hungarian Giant rabbit breed. World Rabbit Science Association, *In: 12th World Rabbit Congress* -November 3-5 2021 - Nantes, France, communication BG06, 4 pp.
- El-Ashram, S.; Aboelhadid, S.M.; El-S. Abdel-Kafy, M.; Hashem, S.A.; Mahrous, L.N.; Farghly, E.M. and Kamel, A.A. (2020). Investigation of pre- and postweaning mortalities in rabbits bred in Egypt, with reference to parasitic and bacterial Causes. *Animals*, 10(3): 537.
- El-Raffa, A.M.; Youssef, Y.K.; Iraqi, M.M.; Khalil, M.H.; Garcia, M.L. and Baselga, M. (2005). Developping rabbit lines for meat production in Egypt and Saudi Arabia: overview, synthesizing plan, descriptive performance and future prospects. *In Proceeding*: The 4th International Conference on Rabbit Production in hot climates. Genetics Section N4, 24-27 February 2005, Sharm El-Sheikh, Egypt.
- Ezzeroug, R.; Belabbas, R.; Argente, M.J.; Berbar, A.; Diss, S.; Boudjella, Z.; Talaziza, D.; Boudahdir, N. and García, M.L. (2019). Genetic correlations for reproductive and growth traits in rabbits. *Canadian Journal of Animal Science*, 100: 317-322.
- Fortun, L.; Prunier, A. and Lebas, F. (1993). Effects of lactation on fetal survival and development in rabbit does mated shortly after parturition. *Journal of Animal Science*, 71: 1882-1886.

- Fortun-Lamothe and Gidenne, T. (2003). Besoins nutritionnels du lapereau et stratégies d'alimentation autour du sevrage. *INRA Production Animale*, 16(1): 39-47.
- Fortun-Lamothe, L (2006). Energy balance and reproductive performance in rabbit does: Review article. *Animal Reproduction Science*, 93 :1–15.
- Gacem, M. and Bolet, G. (2005). Création d'une lignée issue du croisement entre une population locale et une souche européenne pour améliorer la production cunicole en Algérie ». In : 11^{èmes} Journées de la Recherche Cunicole, 29-30 novembre 2005, Paris, France.
- Gacem, M.; Zerrouki, N.; Lebas, F. and Bolet, G. (2009). Comparaison des performances de production d'une souche synthétique de lapins avec deux populations locales disponibles en Algérie. *In* : *13èmes Journées de la Recherche Cunicole*, 17-18 November 2009, Le Mans, France.
- Ghosh, N. and Mandal, L. (2008). Carcass and meat quality traits of rabbits (*Oryctolagus cuniculus*) under warmhumid condition of West Bengal, India. *Livestock Research for Rural Development*, 20 (9); Article #146. Retrieved September 25, 2022, from http://www.lrrd.org/lrrd20/9/ghos20146.htm.
- Jentzer, A. (2008). Performances moyennes des élevages cunicoles en 2007. Cuniculture magazine, 35 : 39-44.
- Khalil, M.H. and Al-Saef, A.M. (2012). Genetic groups comparisons for litter and lactational traits and feeding parameters in program of synthesizing new lines of rabbits. *World Rabbit Science Association*, *In*: Proceedings 10th World Rabbit Congress, 3-6 September 2012, Sharm El-Sheikh, Egypt, 235–239.
- Knudsen, C.; Combes, S.; Briens, C.; Coutelet, G.; Duperray, J.; Rebours, G.; Salaun, J.M.; Travel, A.; Weissman, D. and Gidenne, T. (2014). Increasing the digestible energy intake under a restriction strategy improves the feed conversion ratio of the growing rabbit without negatively impacting the health status. *Livestock Science*, 169 : 96–105.
- Lakabi-Ioualitene, D., Lounaouci-Ouyed, G.; Berchiche, M.; Lebas, F. and Fortun-Lamothe, L. (2008). The effects of the complete replacement of barley and soybean meal with hard wheat by-products on diet digestibility, growth and slaughter traits of a local Algerian rabbit population. *World Rabbit Science*, 16: 99–106.
- Lebas, F. (2005). Contributions in digestive physiology and metabolism. Cuniculture Magazine, 32: 19-20.
- Lebas, F. (2007). Productivité et rentabilité des élevages cunicoles professionnels en 2006. *Cuniculture magazine*, 34 : 31-36.
- Lounaouci, G. (2001). Alimentation du Lapin de Chair Dans les Conditions de Production Algérienne. Mémoire de Magistère en Sciences Agronomiques, Université de Blida, Algeria. p129.
- Mazouzi-Hadid, F.; Lebas, F.; Berchiche, M. and Bolet, G. (2012). Influence of coat colour, season and physiological status on reproduction of rabbit does of an Algerian local population. *In*: 10th World Rabbit Congress, Sharm ElSheikh, Egypt, (September 3 6), (2012), 425-429.
- Mefti, K.H.; Kaidi, R.; Sid, S. and Daoudi, O. (2010). Growth and Reproduction Performance of the Algerian Endemic Rabbit. *European Journal of Scientific Research*, 40(1): 132-143.

- F. (2006). Evaluation des performances Moulla, zootechniques de l'élevage cunicole de la ferme expérimentale de l'Institut Technique des Elevages, Baba Ali. Thèse de Magister en Sciences Agronomiques, Ecole Nationale Supérieure Agronomique, El Harrach, Alger, 66 p
- Moulla, F. and Yakhlef, H. (2007). Evaluation des performances de reproduction d'une population locale de lapins en Algérie. *In* : 12^{ème}s Journées de la Recherche Cunicole, 27-28 novembre, Le Mans, France, (2007), 45-48.
- Moumen, S.; Ain Baziz, H. and Temim, S. (2009). Effet du rythme de reproduction sur les performances zootechniques des lapines de population locale Algérienne (Orictolagus cuniculus). Livestock Research for Rural Development, 21(8): Article#123. Retrieved September 25, 2022, from http://www.lrrd. org/ lrrd21/8/moum21123.htm.
- Moumen, S.; Melizi, M. and Zerrouki-Daoudi, N. (2016). Etude de la croissance, la qualité et du rendement en carcasse de lapins locaux de la région des Aurès, Algérie. *Livestock Research for Rural Development*, 28(10): from http://www.lrrd. org/ lrrd 28/10/moum28181.html.
- Ouhayoun, J. (1989). La composition corporelle du lapin, facteurs de variation. *INRA Productions Animales*, 2(3): 215-226.
- Parigi-Bini, R.; Xiccato, G.; Cinetto, M. and Dalle Zotte, A. (1992). Energy and protein utilisation and parturition in rabbit does concurrentlu pregnant and lactating. *Animal Production*, 55(1): 153-162.
- Perrier, F. and Chevallier, C. (1984). Etude des potentialités zootechniques d'une population de lapines de race Argenté de compagne. *Revue Avicole*, 3: 90-94.
- Petracci, M.; Cavani, C.; Minelli, G.; Capozzi, F. and Cremonini, M.A. (1999). Influence of slaughter weight and sex on meat quality of rabbits slaughtered at the same age. *In:* Proceeding of the ASPA Congress -*Recent Progress in Animal Production Science*, 1: 650-652.
- Piles, M.; Blasco, A. and Pla, M. (2000). The effect of selection for growth rate on carcass composition and meat characteristics of rabbits. *Meat Sciences*. 54: 347-355
- Pla, M.; Guerrero, L.; Guardia, D.; Oliver, M.A. and Blasco, A. (1998). Carcass characteristics and meat quality of rabbit lines selected for different objectives: I. Between lines comparison. *Livestock Production Science*, 54: 115–123.
- Rafel, O.; Tran, G.; Utrillas, M.; Ramon, J.; Perucho, O.; Ducrocq, V. and Bosch, A. (1990). Sélection pour un objectif global (poids de portée à 60 jours) en générations chevauchantes dans une lignée blanche synthétique de lapins. Etude de la variabilité non génétique de la taille et poids de la portée à différents

stades". OptionsMéditerranéennes. Série Séminaires, (1990), n° 8 : 75-82.

- Rotimi, E.A.; Usman, H.B. and Aliyu, A.M. (2021). Carcass characteristics of rabbits raised in the semi-arid region of Nigeria. Mustafa Kemal University, *Journal of Agricultural Sciences*, 26(1): 93-97.
- Sakr, O.G.; García-Garcíac, R.M.; Arias-Álvarezc, M.; Millánc, P.; Lorenzoc, P.L. and Rebollar. P.G. (2010). Body reserves and ovarian performance in primiparous lactating rabbit does submitted to early weaning as a strategy to decrease energy deficit. *Animal Reproduction Science*, 121: 294–300.
- Sanah, I.; Boudjellal, A. and Becila, S. (2022). Descriptive analysis of rabbit meat marketing parameters in the north-east of Algeria. *World Rabbit Science*, 30: 163-180.
- Savietto, D.; Debrusse, A.M.; Bonnemère, J.M.; Labatut, D.; Aymard, P.; Fortun-Lamothe, L. and Gunia, M. (2021). Characterization of the French rabbit breed Fauve-de-Bourgogne in an intensive system. 12th World Rabbit Congress-November 3-5 2021- Nantes, France, Communication BG-22, 4 pp
- Sid, S.; Benyoucef, M.; Mefti-Korteby, H. and Boudjenah, H. (2018). Performances de reproduction des lapins de souche synthètique et de population blanche locale en Algérie. *Livestock Research for Rural Development*, 30(7).
- Tuma, J.; Tumova, E. and Valasek, V. (2010). The effect of season and parity order on fertilityof rabbit does and kit growth. *Czech Journal Animal Science*, 55(8): 330 -336.
- Xiccato, G.; Trocino, A.; Sartori, A. and Cmeaque, P.L. (2004). Effect of doe parity order and litter weaning age on the performance and body energy balance of rabbit does. *Livestock Production Science*, 85: 239-251.
- Xiccato, G.; Trocino, A.; Filiou, E.; Majolini, D.; Tazzoli, M. and Zuffellato, A. (2013). Bicellular cage *vs*. collective pen housing for rabbits: Growth performance, carcass and meat quality. *Livestock Science*, 155: 407-414.
- Wu, L.P. and Lukefahr, S.D. (2021). Rabbit meat trade of major countries: regional patterns and influencing factors. World Rabbit Science Association, *In: 12th World Rabbit Congress* - November 3-5 2021 - Nantes, France, Communication F-00 (Invited), 15 pp.
- Zerrouki, N.; Bolet, G.; Berchiche, M. and Lebas, F. (2005). Evaluation of breeding performance of a local Algerian rabbit population raised in the Tizi-ouzou area (KABYLIA). *World Rabbit Science*, 13: 29–37.
- Zerrouki, N.; Lebas, F.; Davoust, C. and Corrent, E. (2008). Effect of mineral blocks addition on fattening rabbit performance. *In: 9th World Rabbit Congress*, June 10-13, 2008 – Verona – Italy, 853-857.
- Zerrouki, N.; Lebas, F.; Gacem, M.; Meftah, I. and Bolet, G. (2014). Reproduction performances of a synthetic rabbit line and rabbits of local populations in Algeria in 2 breeding locations. *World Rabbit Science*, 22: 269–278.